



#### SAFE HARBOR

#### **DISCLAIMER**

This presentation may contain forward-looking information with respect to plans, projections, or future performance of Radware and its subsidiaries, the occurrence of which involves certain risks and uncertainties, including, but not limited to, general business and economic conditions, changes in product demand, competition, product development, profitability and government regulation and other risks detailed in Radware's reports filed or furnishes from time to time with the Securities and Exchange Commission, including Radware's annual report on Form 20-F. Radware disclaims any duty to update such forward looking statements.



## **INVESTMENT HIGHLIGHTS**



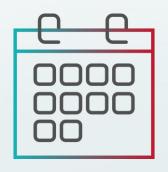
MAJOR MARKET OPPORTUNITY



LEADING
DATA CENTER
CYBERSECURITY
PORTFOLIO



STRONG MARKET FOOTPRINT



SUCCESSFUL TRANSITION TO SUBSCRIPTION





# APPLICATIONS AND DATA CHANGING LOCATIONS

BALANCE SHIFTING TO PUBLIC CLOUDS



2 5

are using multiple cloud environments

3+

Public cloud environments for large organizations


- ✓ Heterogeneous environment with many entry points which is hard to secure
- ✓ Workloads move in different directions creating attack opportunities
- ✓ Public cloud standardized environments make navigation easy for hackers

Source: Radware 2020 Global Application & Network Security Report



# APPLICATION INFRASTRUCTURE IS SHIFTING

FROM MONOLITHIC TO MICRO SERVICES



60%

of organizations run
Microservices/Containers/ Serverless

- ✓ Multiple elements with no physical location to placed security infrastructure
- ✓ Intense machine-to-machine communication adds exposure

Source: Radware 2019 State of Web Application Security Report



## **GROWING TAMS**

**DDoS PROTECTION** 

MARKET SIZE:

\$1.5B

**CAGR: 18%** 

**ADC** 

MARKET SIZE:

\$2.9B

CAGR: 8% Total -6% Appliance

19% Virtual

**WAF** 

MARKET SIZE:

\$900M

**CAGR: 10%** 

BOT RISK
MANAGEMENT

MARKET SIZE:

\$300M

**CAGR: 25%** 

\*Market size as of 2019, CAGR to 2022

Sources: IDC Worldwide Application Delivery Controller Forecast, Dec-18; IDC: Worldwide DDoS Prevention Products and Services Forecast, Jull-18; Gartner: Information Security and Risk Management, Dec-18; F&S: Global Bot Risk Management (BRM) Market Analysis, Jan-18;





## **EXPANDING OUR SOLUTIONS FOR GROWTH**

#### PROTECTION IN THE CLOUD PROTECTION AT THE PERIMETER **HYBRID CLOUD WORKLOAD KWAF BOTM PROTECTION BOTM SOLUTIONS** WAF **CWAF DDOS CDDOS** SHIELD SHIELD SQUARE **DELIVERY** aws **PRIVATE CLOUD**

**RADWARE SAAS** 

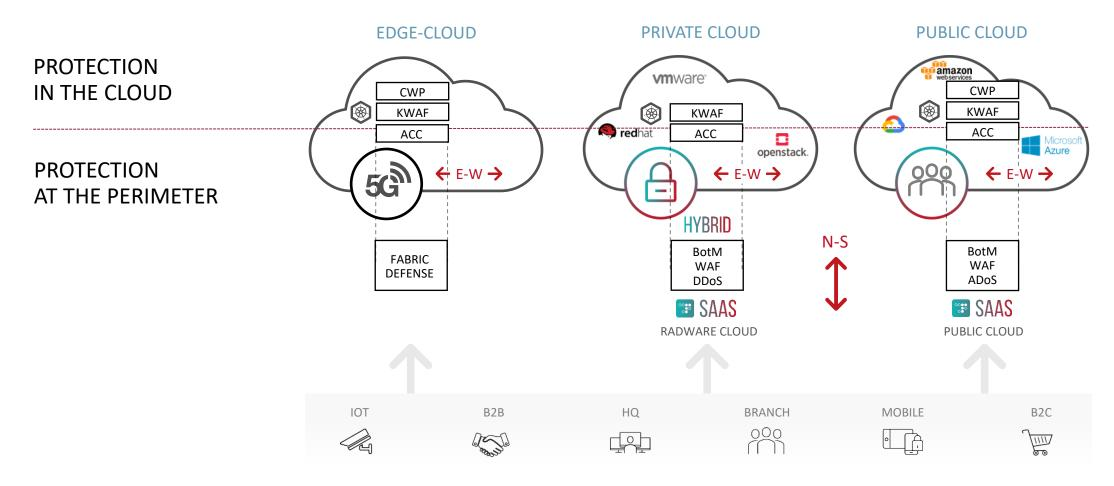
**KUBERNETES** 

**PUBLIC CLOUD** 

- Expanding the traditional portfolio from on premise to cloud security services
- Expanding from external threats protection to internal application protection



## COMPREHENSIVE INTEGRATED SECURITY PORTFOLIO



- ✓ Portfolio relevancy for 3 different environments
- ✓ Each environment protected from the outside and for the inside



## WHY RARWARE - SOLUTIONS

WE HAVE THE BROADEST AND DEEPEST DATA CENTER & APPLICATION SECURITY FOR PRIVATE, HYBRID & PUBLIC CLOUD



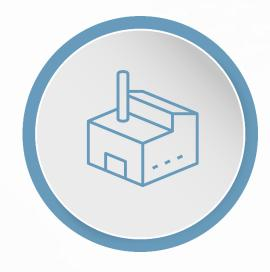


#### GO TO MARKET PRIORITIES FOR 2020 AND BEYOND



#### SALES ORGANIZATION

- We have the right sales structure to support and focus on growth
- ✓ Continue hiring sales talent
- Investing in people Training, Onboarding



#### **MARKET ACCESS**

- Investing in partnerships:
  Cisco, OEMS, GSIs
- Bringing innovative technology
   & solutions to the market:
   BotManager, CWP, 5G, Public
   Cloud



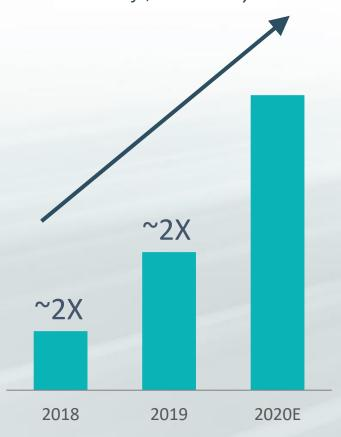
- CUSTOMERS
- Focus on delivering world class customer experience
- ✓ Introducing our customers existing & new - to the extensive Radware portfolio
- Investment in major account coverage



#### **CISCO**



"Tens of \$M annually"



- ✓ Increasing number of global opportunities in CRM
- ✓ Participation in multiple Cisco "sales plays"
- ✓ Participation in strategic Cisco projects
- All Radware regions are active driven by Cisco senior management
- Expand our offering
- **✓ ON TRACK TO REACH TARGET SET IN EARLY 2018**

"Don't miss this opportunity to win big and deliver best in class security offerings to your customers"

Internal email by John Maynard, Vice President, Global Security Sales at Cisco



#### GSI - GO TO MARKET







MORE
SCALABLE
& PREDICTABLE BUSINESS



- ✓ Opportunity to support Global System Integrator as they engage deeper in security
- ✓ Opportunity to support Global System Integrator comprehensive offering vs. cloud offerings



## **OUR CUSTOMERS**

12,500

Customers

32

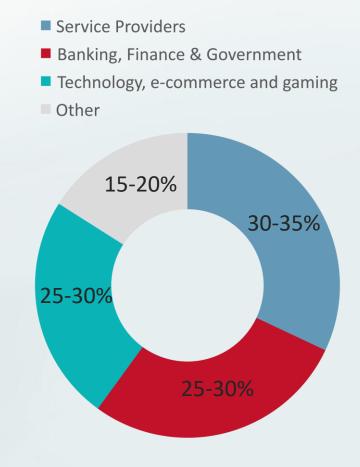
Deals of >\$1M in 2019

30%

of 2019 cloud business comes from new logos

450

**Cloud Customers** 





#### WHY RADWARE - MARKET ACCESS

# WE CAN ACCESS ANY GLOBAL 2000 CUSTOMER THROUGH STRATEGIC PARTNERS AND GSIs AND WIN >\$1M OF BUSINESS



# **SUMMARY: OUR STRATEGY**







# FINANCIAL PROFILE – Q1 20 HIGHLIGHTS



14%
TOTAL DEFERRED REVENUE
GROWTH TO \$181M

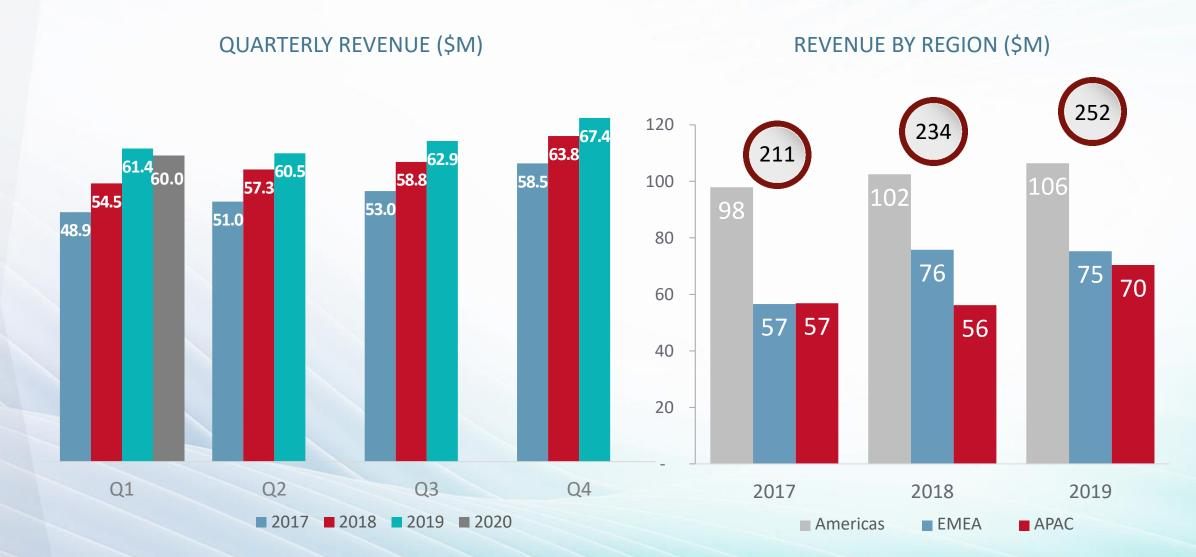


- ✓ COVID-19 affecting mostly APAC in Q1, rest of world late in quarter.
- Some delivery disruptions due to airport lockdowns
- ✓ Internal operations impact contained, hiring for long term continues

✓ CONSISTENT EXECUTION IN LINE WITH LONG TERM STRATEGY



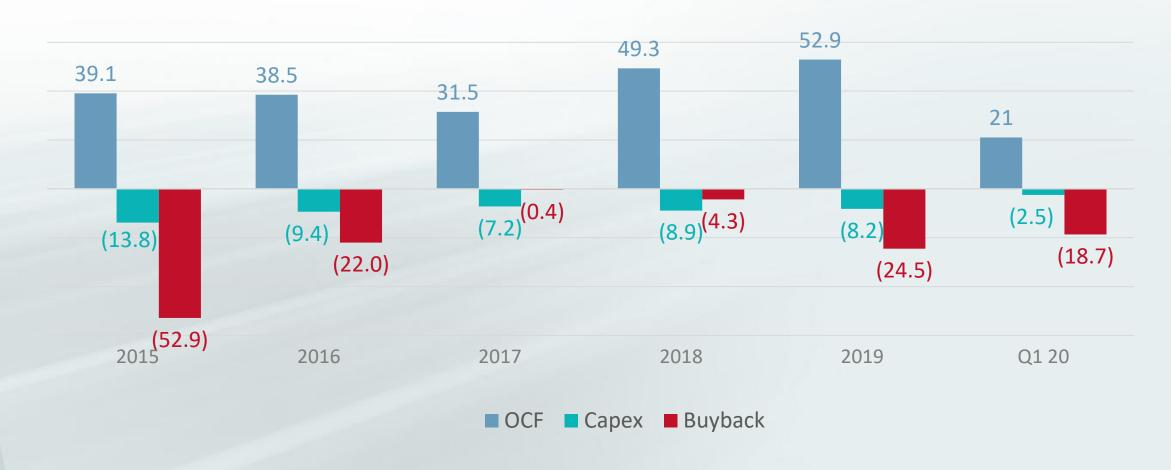
## REVENUE TRENDS





# CONTINUOUS STRONG CASH GENERATION (\$M)

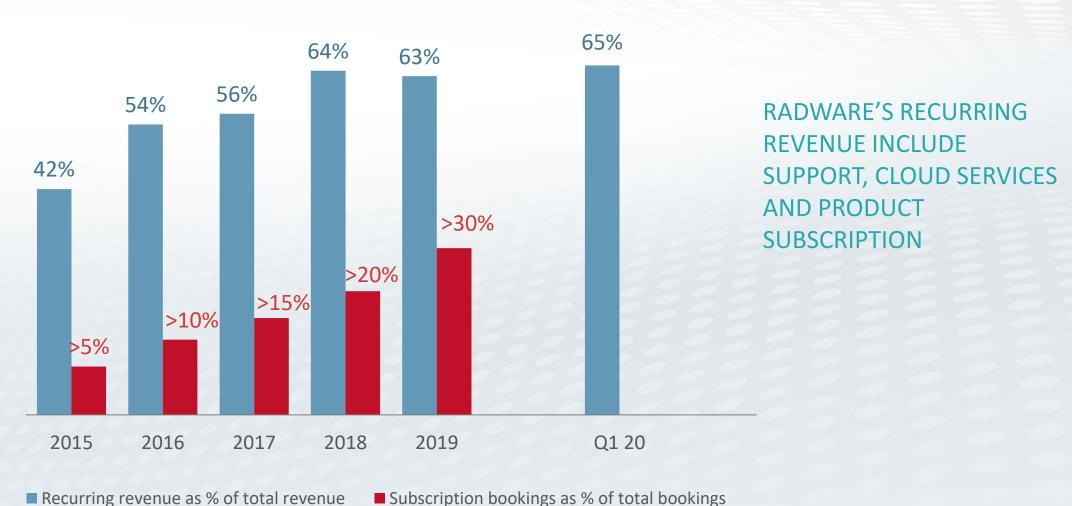
IN PAST 5 YEARS, RETURNED 47% OF OCF TO SHAREHOLDERS AND INVESTED 31% IN CAPEX AND ACQUISITIONS





## RECURRING REVENUE DRIVEN BY SUBSCRIPTIONS

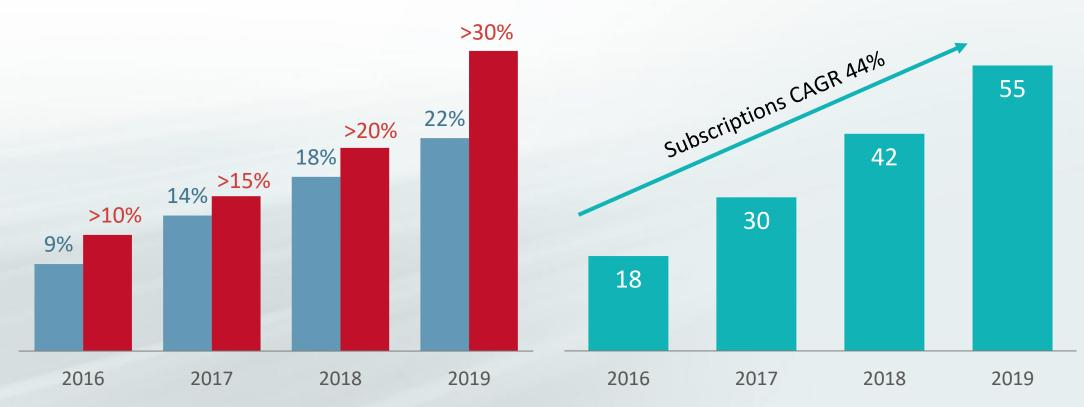
#### SUBSCRIPTIONS ARE THE MAIN GROWTH DRIVER





#### SUCCESFUL TRANSITION TO SUBSCRIPTIONS

SUBSCRIPTION REVENUE (\$M)

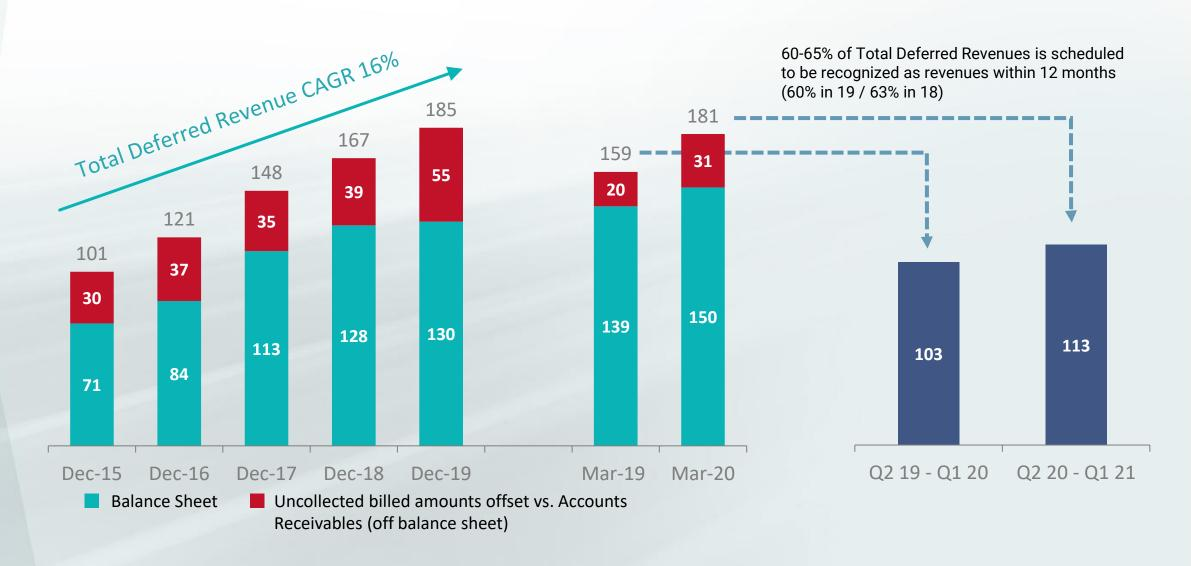


- Subscription revenue as % of total revenue
- Subscription bookings as % of total bookings



#### SHIFT TO SUBSCRIPTIONS ON TRACK TO SECURE PERFORMANCE

TOTAL DEFERRED REVENUE A KEY INDICATOR OF FUTURE GROWTH





#### WHY RADWARE - FINANCIALS

WE HAVE A STRONG BALANCE SHEET, A FLEXIBLE COST STRUCTURE, AND A HIGH PROPORTION OF RECURRING REVENUE.

WELL-PREPARED FOR ANY SHORT-TERM SCENARIO, AND CAN AFFORD CONTINUE INVESTING FOR THE LONG-TERM.

