°: radware

INVESTOR PRESENTATION

Q3 2018

November 2018

Safe Harbor

Disclaimer

This presentation may contain forward-looking information with respect to plans, projections, or future performance of Radware and its subsidiaries, the occurrence of which involves certain risks and uncertainties, including, but not limited to, general business conditions, changes in product demand, product development, profitability and other risks detailed in Radware's reports filed from time to time with the Securities and Exchange Commission, including Radware's annual report on Form 20-F. Radware disclaims any duty to update such forward looking statements.

Is a worldwide leader in **APPLICATION SECURITY & DELIVERY** Across Datacenter and Cloud

4 2500	act of digital Sformation 35
C name and a second sec	
E test	
	Dely active users at an and all the series at an analysis of the users at an
8 satures	Ago Unago konse versors 120k Disbursenest Progres C Serio E Sacros C Serio C S

CLOUD MIGRATION

New delivery models require new capabilities

DATACENTER COMPLEXITY

Virtualization, private/hybrid cloud, multiple vendors

Rapid changes require agility

USER EXPERIENCE FOCUS

Expectations for flawless availability

Anytime, Everywhere

Current state of cyber attacks



INTENSIFYING THREATS

Attackers sophistication + Attack tools availability + platforms variety Increasing attack complexity and size

SKILL

Scarce security expertise

Need for automation

and fully managed

SHORTAGE

services

WIDENING THREATS

Attack motivation variety + Attacked industry diversity Increasing attack frequency and abundance

Current state of cyber attacks

INTENSIFYING THREATS 53% of organizations

report being under cyber attacks daily or weekly

SKILL SHORTAGE

67% of organizations

believe hackers can still penetrate their network

WIDENING THREATS 46% of organizations

experienced a data breach over the past year

50% experienced encrypted web attack

53% feel confident they

can keep customers personal information safe from breach

Our Mission: Securing The Digital User Experience

For every business model.

Through continued innovation. With a comprehensive offering.

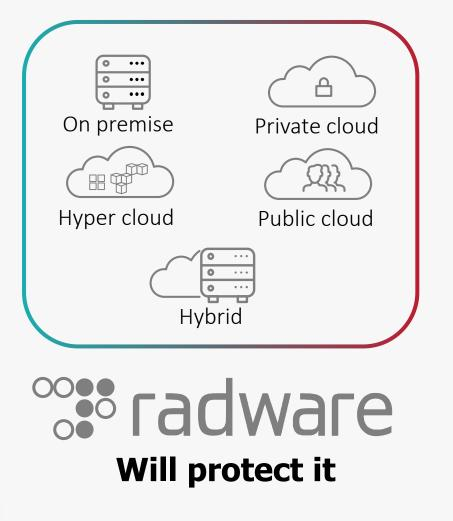
EVERNOVATION CONTRACTOR OF CONTACTOR OF

Everywhere



Solutions Architecture

Wherever it is located



From Physical Appliances on Perpetual License



To **Physical** or **Virtual Appliances**, on premise, cloud and Hybrid

EFFECTIVE Continued Innovation TECHNOLOGY

Comprehensive Secured Delivery

Advanced automation

for attack life-cycle management and mitigation of unknown attacks

Behavioral-based detection

Using big data analytics and machine learning

Synchronized messaging

11

to improve detection and mitigation response and accuracy.

High performance

Device mitigation capacity of up to 400Gbps; SSL throughput of up to 40G

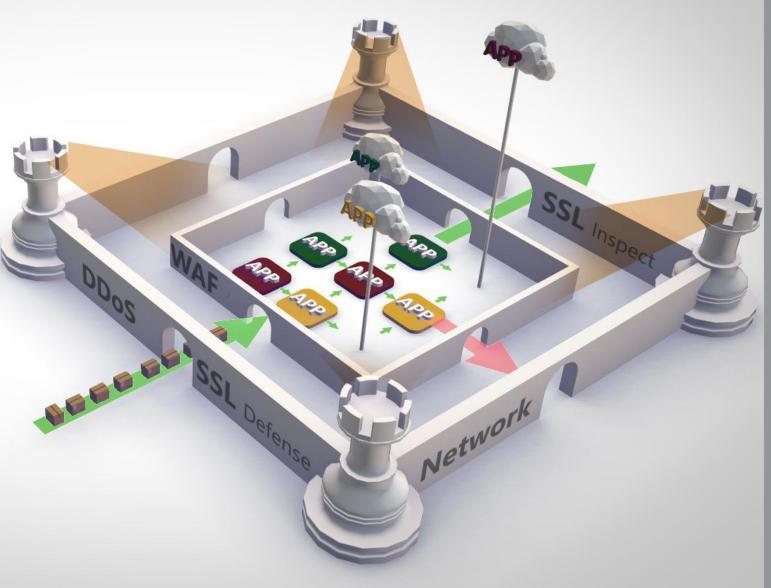
Comprehensive Secured Delivery

Solution management

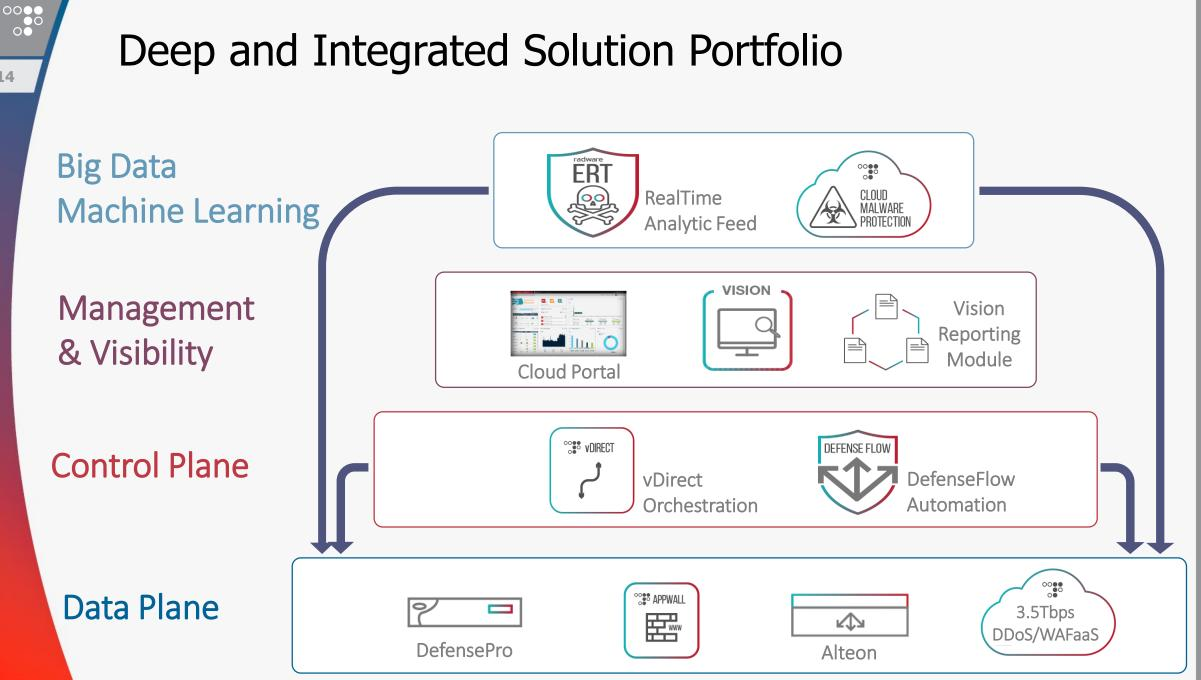
Fully managed cloud services catalog and cyber threat intelligence services

Cloud migration

Multi-cloud migration, hybrid deployments across data-centers, public and hyper-scale clouds



EASY Comprehensive offering SOLUTIONS



Easy

SUCCESS FACTORS What makes it work

Success factors



Supporting Assets Leading Technology



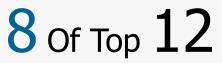
Success factors

Nokia Siemens Networks

EM

Supporting Assets Over 12,500 Customers





World's Stock Exchanges



11 Of Top 20

World's Banks



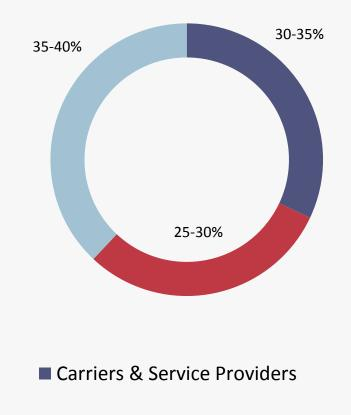
10 Of Top 10

World Telecom Companies





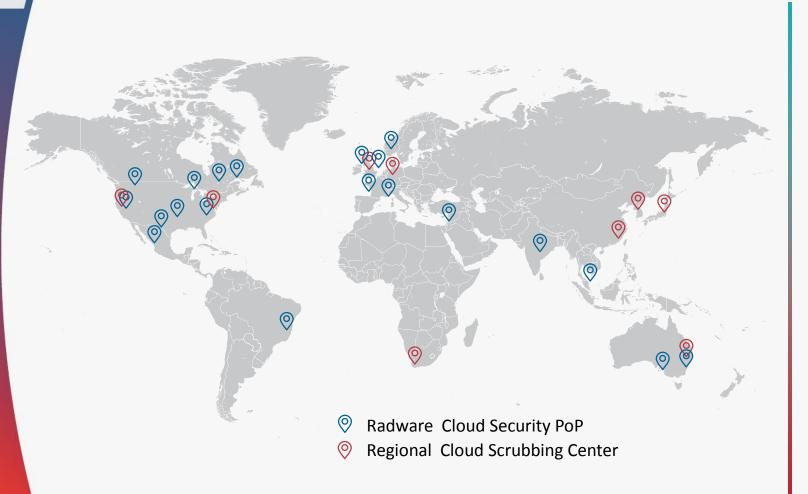
N. American Application Software Companies



Banking, Finance & Government

Other

Supporting Assets Global Presence



OVER 3.5Tbps Of Global Mitigation Capacity

25% LTM Sep-18 Revenue 30%

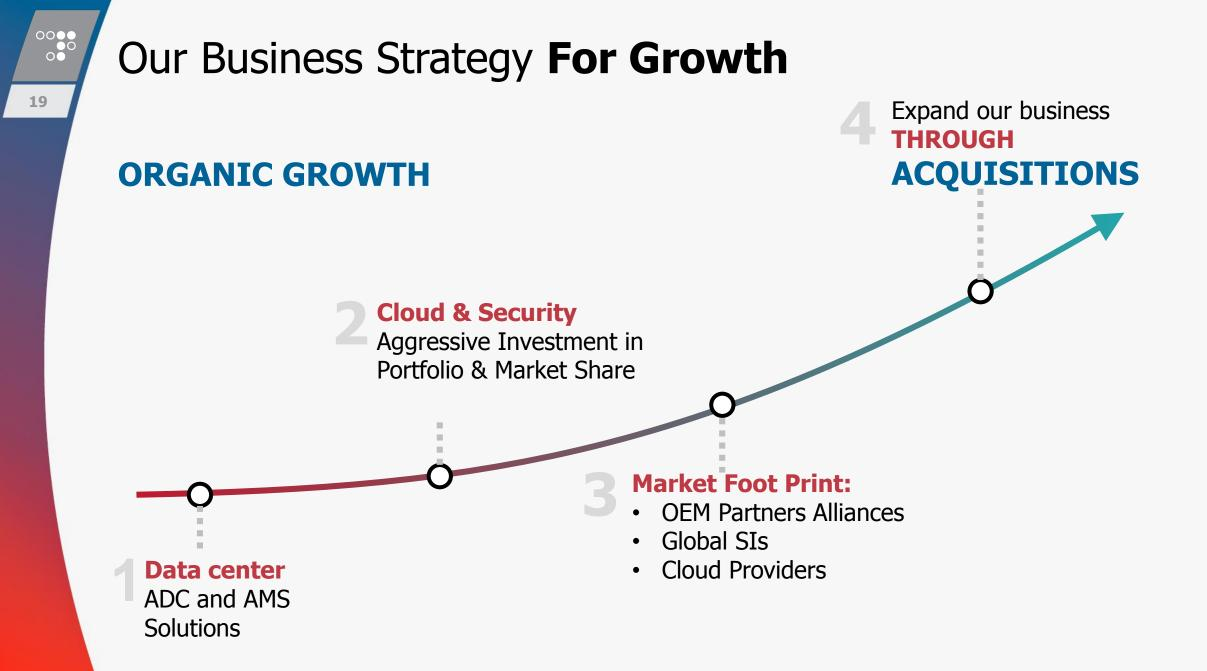
Americas
EMEA
APAC
BALANCED
Geographic Exposure



~1,000 Employees

35

Offices



FINANCIALS Updated for Q3 2018

www.radware.com

SUMMARY Q3 2018

Revenues of **\$58.8M** up **11%**

Operating margin of **10.7%**

Total Deferred Revenues of \$151M up 8%

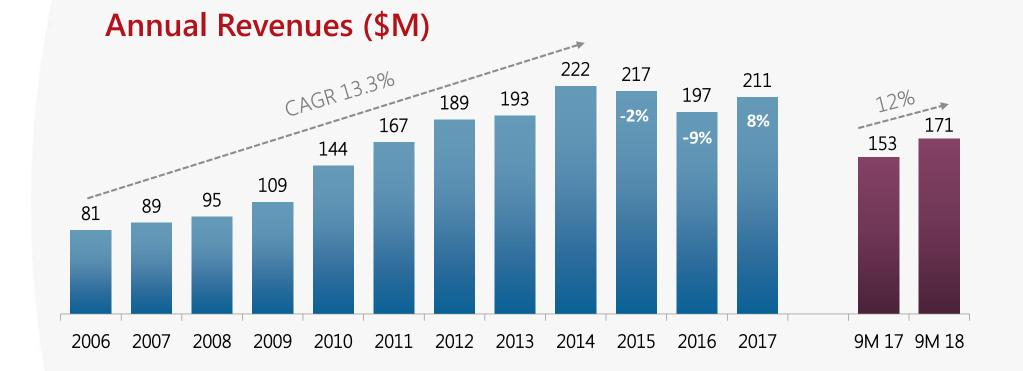
Strong Cash

Position

Cloud and **Subscriptions** a Material part of the Business Model

Back to Growth Post Business Model Transition

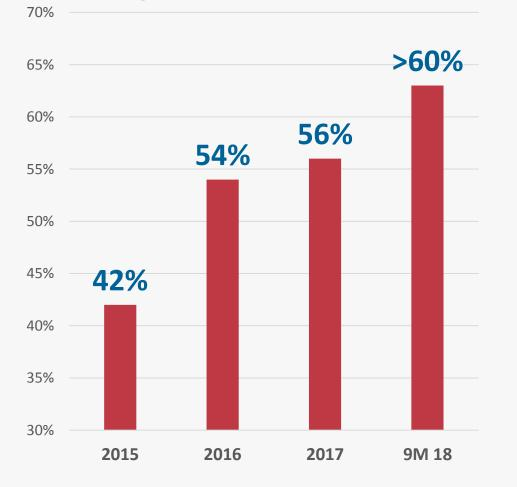
22



Shift to Subscriptions (1)

Recurring Revenues as % of Total

Business Mix Provides Us With **Visibility & Confidence** For Future Financial Performance



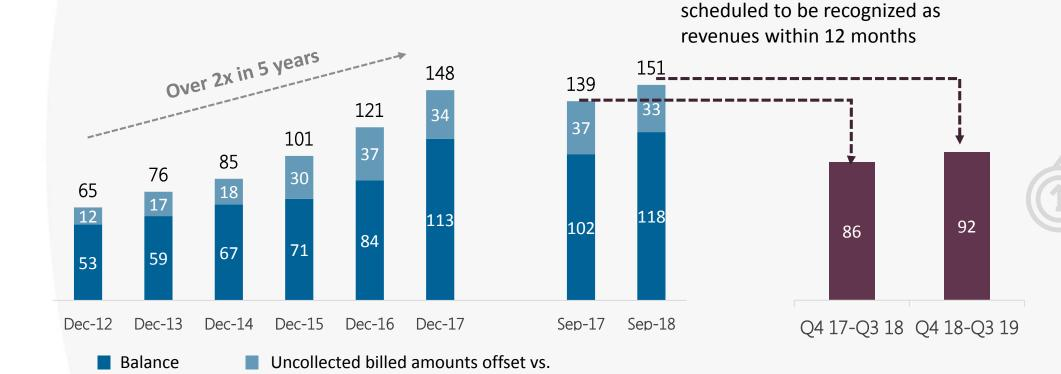
Radware's Recurring Revenues include support, cloud services and product Subscription



Shift to Subscriptions (2)

Sheet





Accounts Receivables (off balance sheet)

60-65% of Total Deferred Revenues is

Financials

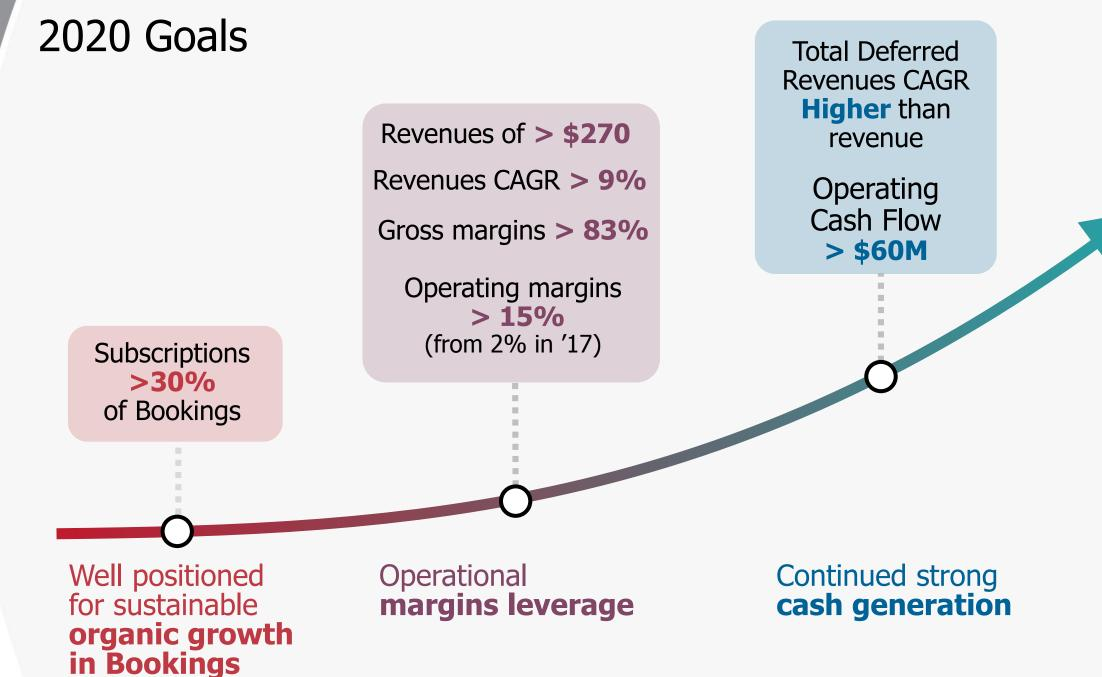
Continuous Strong Cash Generation

382 Cash Balance (\$M) 344 331 320 315 286 275

Readiness to Put Cash Balance to Work and Expand our business THROUGH ACQUISITIONS

31.12.12 31.12.13 31.12.14 31.12.15 31.12.16 31.12.17 30.09.18



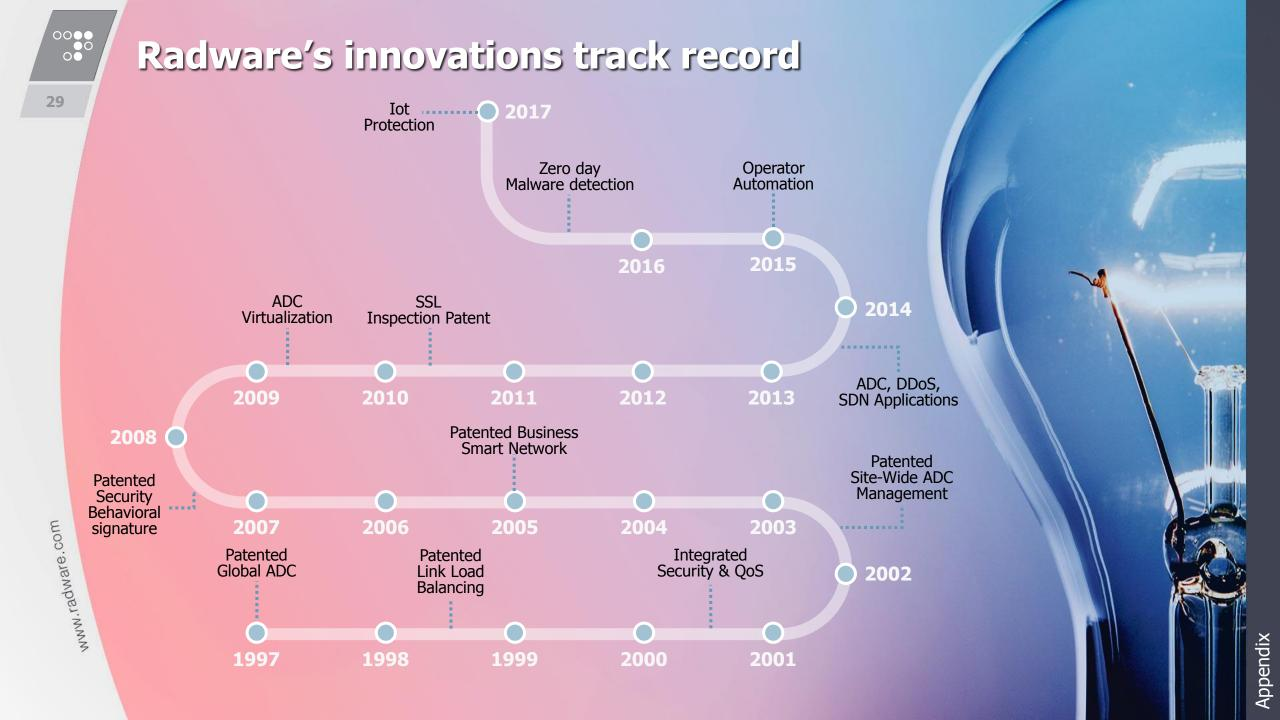


Why Radware

- Fast growing, critical market
- Clear Vision and Strategy
- Leading attack mitigation technology, customers, partners
- Fast expanding subscription and cloud business
- Well positioned for continued long term growth

APPENDIX

And the surgery of the state with the second state of the



Integrated secured delivery solution: incoming traffic

DDOS & WAF

30

Behavioral big-data analytics and machine learning

SSL Defense

Mitigate encrypted threats

Delivery Control

Load balancing and performance optimization

31

Integrated secured delivery solution: outgoing traffic

SSL Inspect

removes blind spots by enabling protection systems visibility into encrypted traffic

Cloud Malware ----Protection

detect and block malware channels by using Al and Machine Learning

Blocked Traffic

Outgoing traffic is blocked if it is found to be suspicious.

CLEAN

Outgoing

traffic

THANK YOU

Manage Members

°:seradware