



### Safe Harbor

#### Disclaimer

This presentation may contain forward-looking information with respect to plans, projections, or future performance of Radware and its subsidiaries, the occurrence of which involves certain risks and uncertainties, including, but not limited to, general business conditions, changes in product demand,

product development, profitability and other risks detailed in Radware's reports filed from time to time with the Securities and Exchange Commission, including Radware's annual report on Form 20-F. Radware disclaims any duty to update such forward looking statements.



Is a worldwide leader in

# APPLICATION SECURITY & DELIVERY

Across Datacenter and Cloud



# **Cloud** migration

New delivery models require new capabilities

# **Datacetner complexity**

Virtualization, private/hybrid cloud, multiple vendors

Rapid changes require agility

# User experience focus

expectations for flawless availability

Anytime, Everywhere





# INTENSIFYING THREATS

Attackers sophistication +
Attack tools availability +
platforms variety
Increasing attack
complexity
and size



# SKILL SHORTAGE

Scarce security expertise Need for automation and fully managed services







#### WIDENING THREATS

Attack motivation variety +
Attacked industry diversity
Increasing attack
frequency and
abundance



# **Current state of cyber attacks**

# INTENSIFYING THREATS

**24%** of organizations report being under cyber attacks daily or weekly

# SKILL SHORTAGE

Only **33%** of security officers feel confident they can mitigate application-layer DDoS attacks.

**50%** feel confident they can protect against networklayer DDoS attacks

#### WIDENING THREATS

**45%** of organizations experienced a data breach over the past year

Source: Radware ERT Report and Web Application Security Report

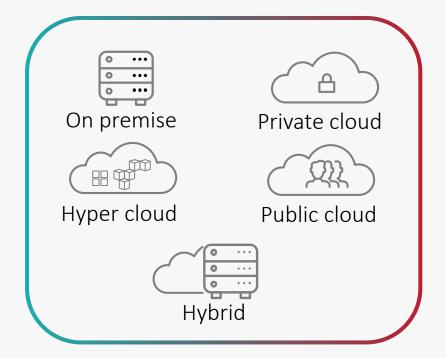






Solutions Architecture

#### Wherever it is located





Will protect it

### From **Physical Appliances** on Perpetual License



To **Physical** or **Virtual Appliances**, on premise, cloud and Hybrid

## Comprehensive Secured Delivery

#### **Advanced automation**

for attack life-cycle management and mitigation of unknown attacks

#### **Behavioral-based** detection

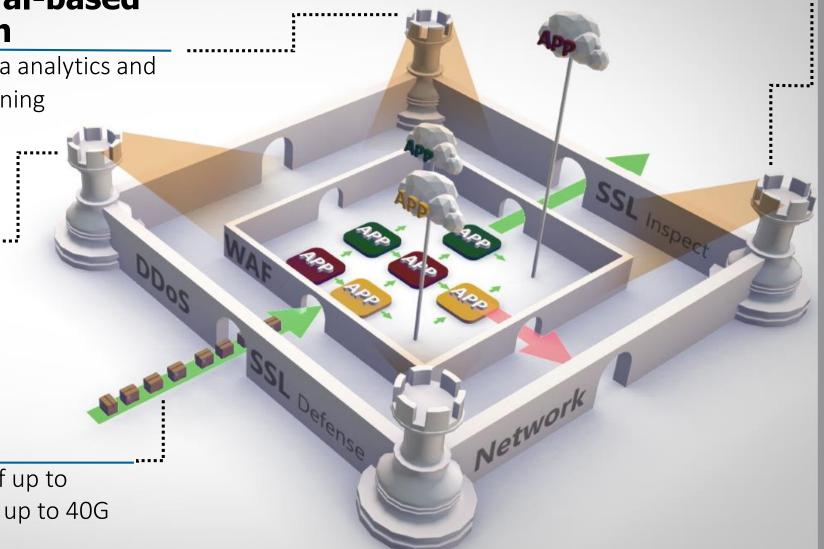
Using big data analytics and machine learning

### **Synchronized** messaging

to improve detection and mitigation response and accuracy.

### **High performance**

Device mitigation capacity of up to 400Gbps; SSL throughput of up to 40G



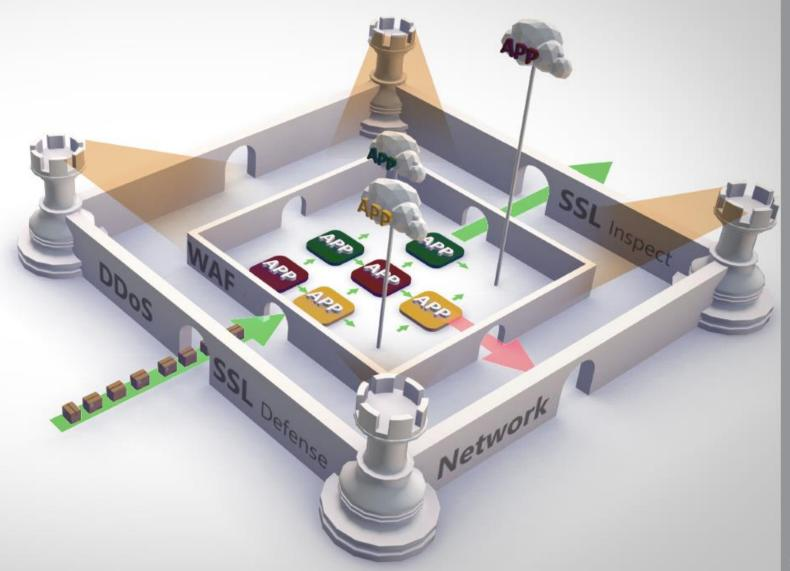
### Comprehensive Secured Delivery

# **Solution** management

Fully managed cloud services catalog and cyber threat intelligence services

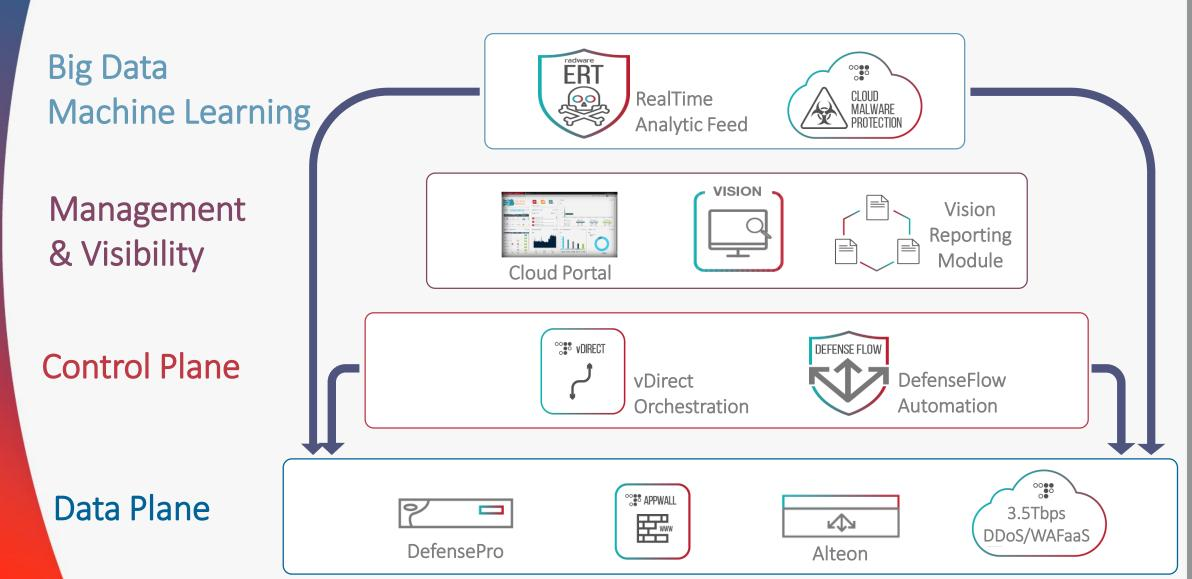
# **Cloud** migration

Multi-cloud migration, hybrid deployments across data-centers, public and hyper-scale clouds





# Deep and Integrated Solution Portfolio







# Supporting Assets Leading Technology















Strategic **BUSINESS PARTNERS** 









# Industry leading **TECHNOLOGY PARTNERS**





# Supporting Assets Over 12,500 Customers



8 Of Top 12
World's Stock
Exchanges



11 Of Top 20
World's
Banks



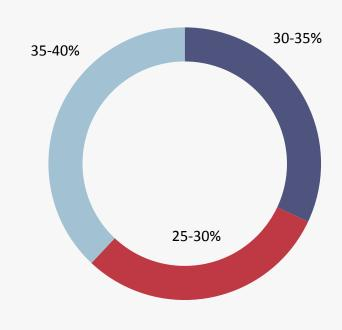
10 Of Top 10

World Telecom
Companies



3 Of Top 8

N. American
Application Software
Companies



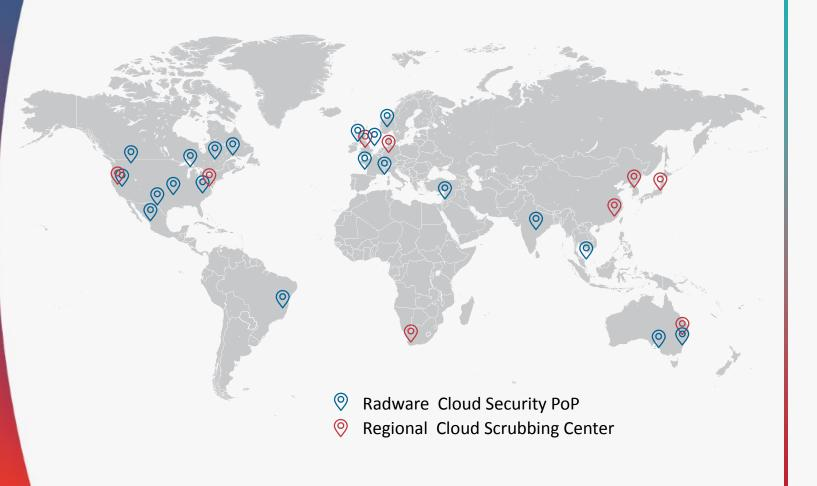
■ Carriers & Service Providers

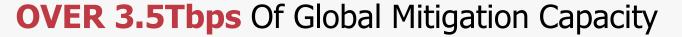
■ Banking, Finance & Government

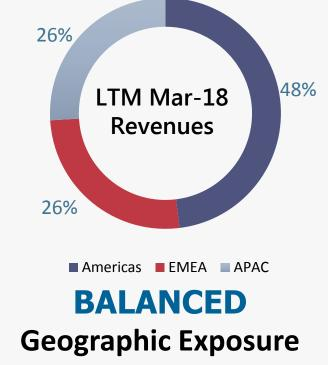
Other













~1,000 **Employees** 



35 Offices

# Our Business Strategy For Growth

**ORGANIC GROWTH** 

4 Expand our business
THROUGH
ACQUISITIONS

### Cloud & Security

Aggressive Investment in Portfolio & Market Share

#### Data center ADC and AMS

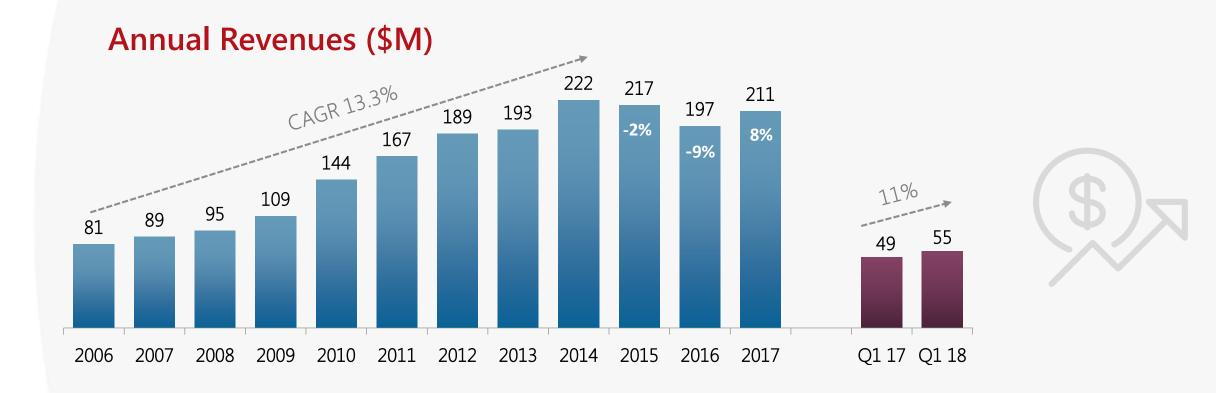
Solutions

#### Market Foot Print:

- OEM Partners Alliances
- Global SIs
- Cloud Providers



### **Back to Growth** Post Business Model Transition





# Shift to Subscriptions (1)

#### **Business Mix**

Provides Us With Visibility & Confidence For Future Financial Performance

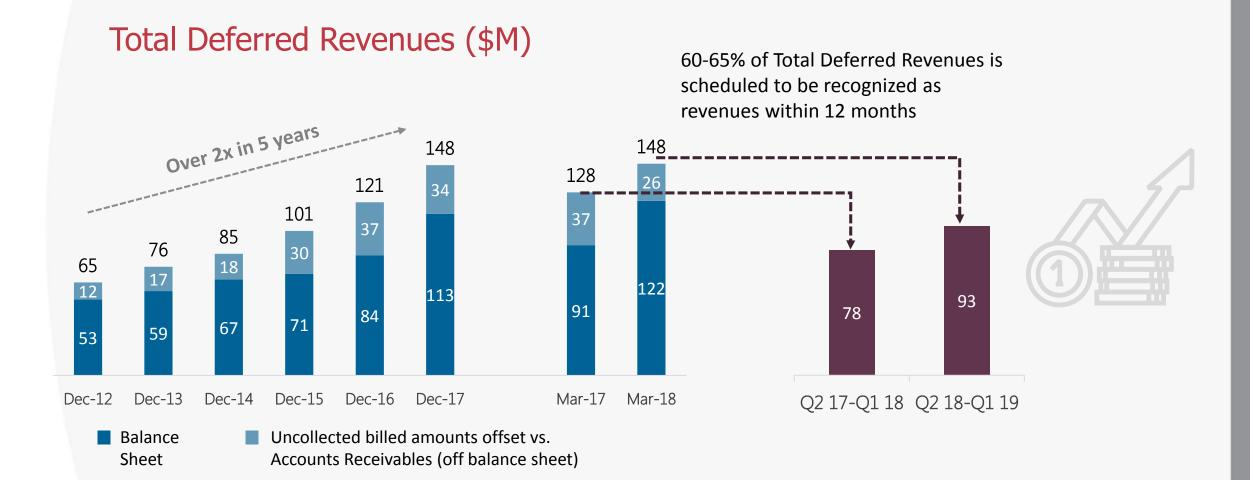
#### Recurring Revenues as % of Total







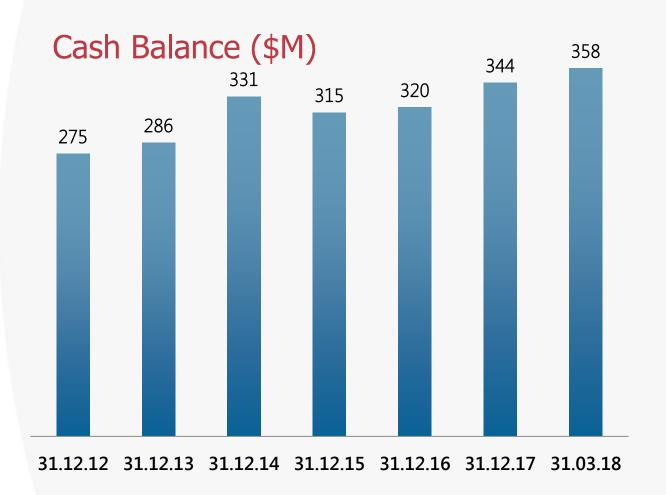
# Shift to Subscriptions (2)





# Continuous Strong Cash Generation

**Operating Cash Flow in Last 12 Months of \$37.3M** 



Readiness to Put Cash
Balance to Work and
Expand our business
THROUGH
ACQUISITIONS

2020 Goals

Revenues of > \$270 Revenues CAGR > 9% Gross margins > 83% Operating margins > 15%

(from 2% in '17)

**Total Deferred** Revenues CAGR **Higher** than revenue

> Operating Cash Flow > \$60M

Subscriptions >30% of Bookings

Operational margins leverage

Continued strong cash generation

Well positioned for sustainable organic growth in **Bookings** 



# Why Radware

- Fast growing, critical market
- Clear Vision and Strategy
- Leading attack mitigation technology, customers, partners
- Fast expanding subscription and cloud business
- Excellent visibility into 2018 and beyond
- Well positioned for continued long term growth

Summary



# Integrated secured delivery solution: incoming traffic

#### **DDOS & WAF**

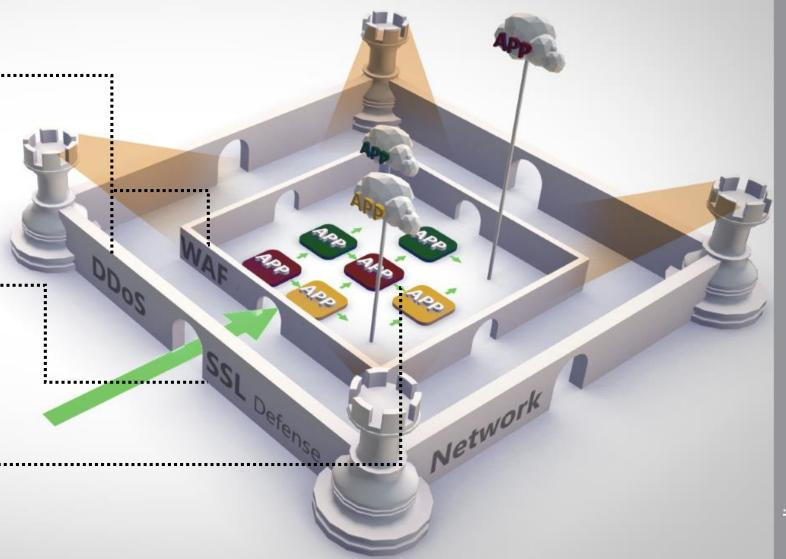
Behavioral big-data analytics and machine learning

#### **SSL Defense**

Mitigate encrypted threats

### **Delivery Control**

Load balancing and performance optimization



# Integrated secured delivery solution: outgoing traffic

### **SSL Inspect**

removes blind spots by enabling protection systems visibility into encrypted traffic

# **Cloud Malware Protection**

detect and block malware channels by using Al and Machine Learning

#### **Blocked Traffic**

Outgoing traffic is blocked if it is found to be suspicious.

